

Advanced Order Export



Magento 2.x
Extension User Guide

Copyright © 2018 Evince Development Pvt. Ltd.





Introduction: Order Export extension is a perfect tool for your Magento 2 store. It allows for easy export order and flexible profile configuration. Orders Export Tool allows you to create XML and CSV order files from your Magento admin panel. This is a very fast and flexible extension that will let you export all order data you need. Admin can send export files by email or upload via FTP/SFTP.

Utilizing this extension, you can export all the request information, for example, order invoices, shipments and additionally all related customer information, such as billing/shipping address and email address. Using this extension admin can export the orders according to selected purchase date and time period. To export the order admin can use the specific customer group and order status also. Select export file type options for the profile and configure FTP and SFTP if you like to upload the files on the server.

Features

- Ability to enable or disable the extension.
- Rapid export of order, product, shipping & customer info.
- Create profiles and automate order export process.
- Rapid & easy export of order data to CSV or XML.
- Send export files by email or upload via FTP/SFTP.
- Export the order using customer group and order status.
- Export billing, shipping addresses & product info
- Automate order export process.
- Easy installation and configuration.



➤ Backend Functionality

1. Configuration

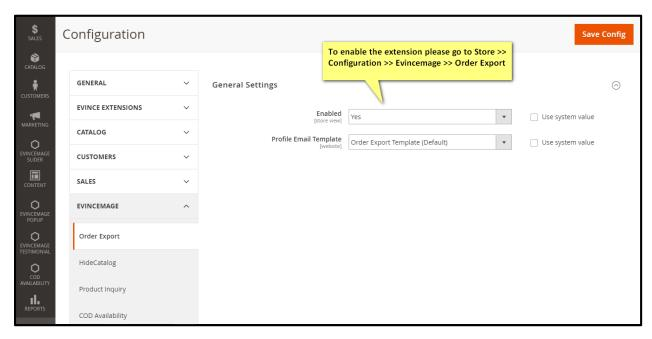


Figure 1 - Configuration

- To enable the extension please go to store >> configuration >> evincemage >> Order
 export.
- Save the configuration.





2. Profiles

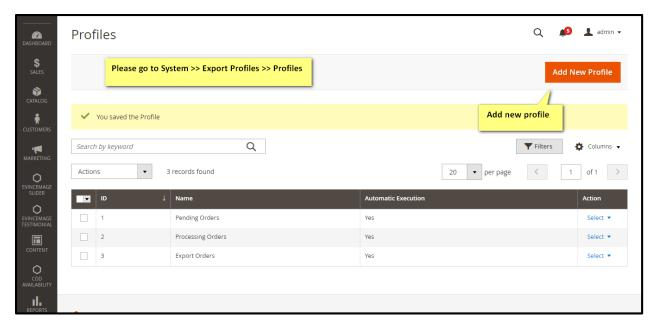


Figure 2 – Profiles

Go to system >> export profiles >> profiles.



3. Pending Orders (General)

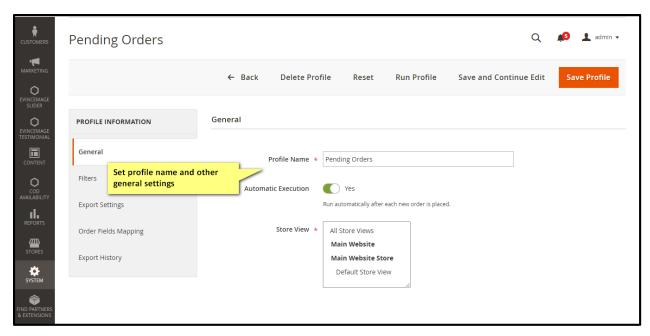


Figure 3 – Pending Orders (General)

Here you can set profile names and other general settings.



3.1 Pending Orders (Filters)

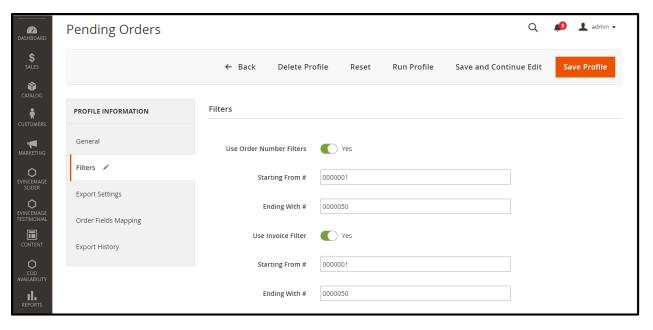


Figure 3.1 – Pending Orders (Filters)



3.2 Pending Orders (Filters)



Figure 3.2 – Pending Orders (Filters)

Apply the export filters according to order, invoice or shipment numbers.



3.3 Pending Orders (Filters)

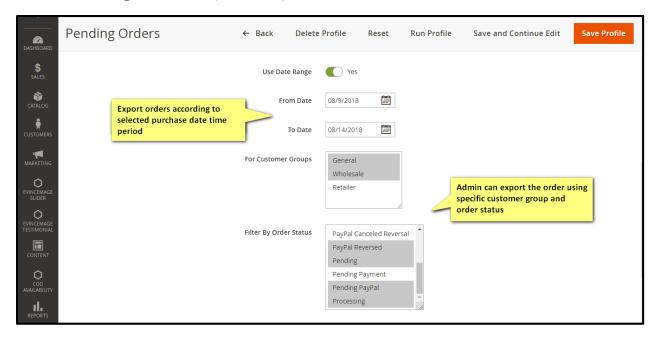


Figure 3.3 - Pending Orders

- Export the orders according to selected purchase date time period.
- Admin can export the order using specific customer group and order status.



3.4 Pending Orders (Export Settings)

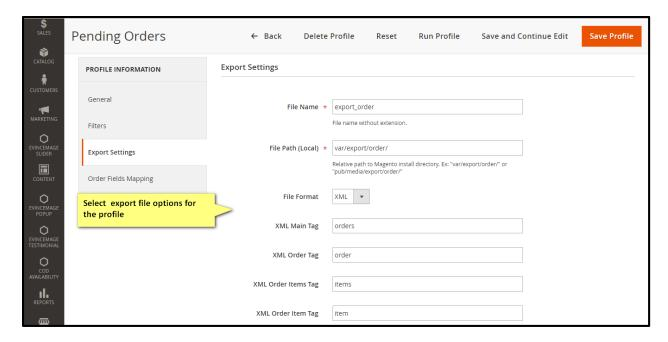


Figure 3.4 – Pending Orders (Export Settings)

• Select **export** file options for the profile.



3.5 Pending Orders (Export Settings)



Figure 3.5 – Pending Orders (Export Settings)

• Configure FTP or SFTP if you like to upload files to a server.



3.6 Pending Orders (Export Settings)

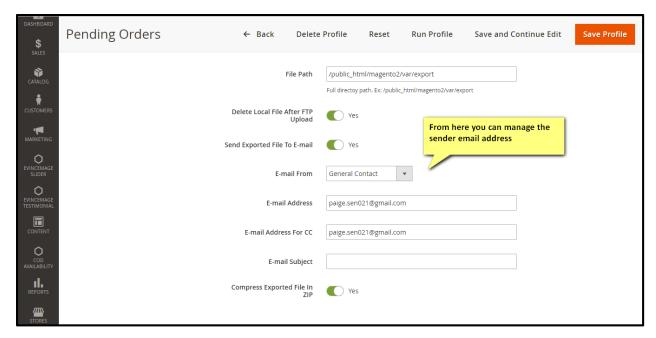


Figure 3.6 - Pending Orders (Export Settings)

Here you can manage the sender email address.





3.7 Order Fields Mapping

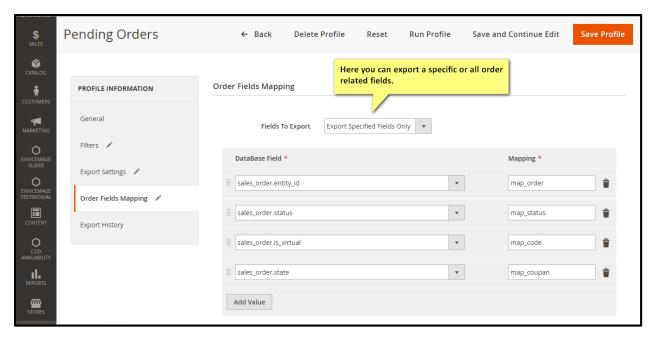


Figure 3.7 – Order Fields Mapping

Admin can export a specific and all order related fields.



3.8 Pending Orders (Export History)

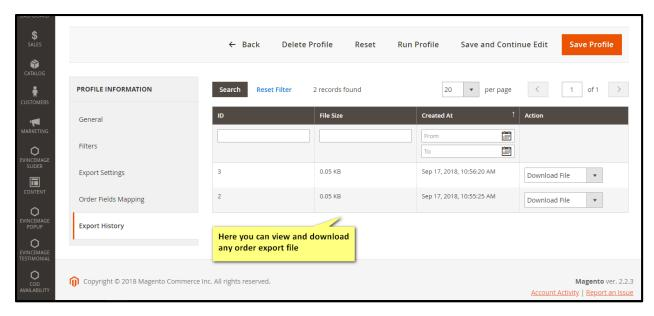


Figure 3.8 – Pending Orders (Export History)

Admin can view and download any order export file in Export History.





4. Histories

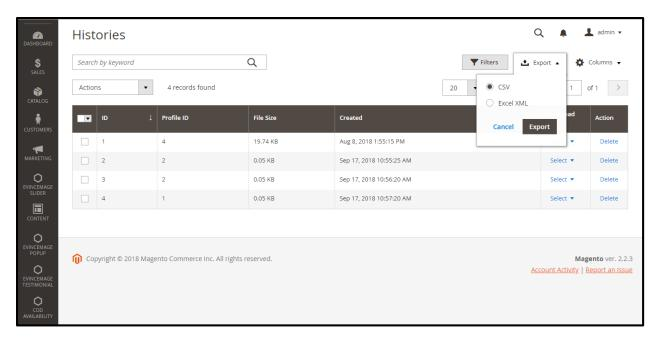


Figure 4 - Histories



Evince + Magento = Evince Mage



Our passion is to build strong Magento extension for mobile based and desktop web themes.

- 100+ Magento projects completed
- 100+ Magento extension developed
- 14+ Magento developer
- 99% repeat and referral client ratio

Advanced Order Export



Go to our website to know more about our work;

- Our corporate website https://evincedev.com/
- Our Magento 2.x extension https://evincemage.com/magento-2-extensions.html
- Our Magento 1.x extension https://evincemage.com/magento-extension.html
- Our extension support https://evincemage.com/contact-us/

We at evince like to keep our customers ahead of the curve by providing the best solution with the latest technologies.

Thank You